



Differential LVPECL Voltage Controlled Crystal Oscillator

CVPD-920 Model

9×14 mm SMD, 3.3V, LVPECL

 Frequency Range:
 50 MHz to 125 MHz

 Frequency Pulling:
 ±20ppm APR Min

 Temperature Range:
 0°C to 70°C

 (Option X)
 -40°C to 85°C

 Storage:
 -45°C to 90°C

 Storage:
 -45°C to 90°C

 Input Voltage:
 3.3V ±0.3V

 Control Voltage:
 1.65V ±1.65V

 Input Current:
 88mA Max

 Output:
 Differential LVPECL

Symmetry: 45/55% Max @ zero crossing point

Rise/Fall Time: 1ns Max (20% to 80%)

Linearity: ±10% Max

Logic: Terminated to Vcc-2V into 50 ohms
"0" = Vcc-1.85V Min, Vcc-1.62V Max
"1" = Vcc-1.02V Min, Vcc-0.81V Max

Disable Time: 200ns

Start-up Time: 1ms Typical, 2ms Max

Phase Jitter:12kHz to 80MHz0.5ps Typical, 1ps RMS MaxPhase Noise:10Hz-65 dBc/Hz Typical

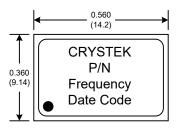
100Hz -98 dBc/Hz Typical 1kHz -125 dBc/Hz Typical 10kHz -140 dBc/Hz Typical 100kHz -145 dBc/Hz Typical

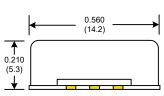
Aging: <3ppm 1st year, <1ppm every year thereafter

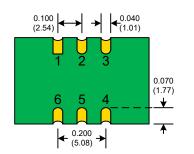


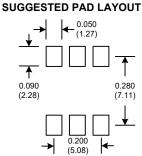


Designed to meet today's requirements for 3.3V Differential LVPECL applications. The CVPD-920 is produced using our cost saving FR5 PCB and UM-1 overtone crystal technology. This design offers considerable cost savings over other HFF VCXO products when broad frequency pulling is not required. Also available in 14 pin dip fully hermetic package.









PAD FINISH: Immersion Gold (ENIG); 5 micro inches maximum

Crystek Part Number Guide

<u>CVPD-920</u> <u>X</u> - <u>100.000</u>

#1 Crystek 9×14 SMD PECL VCXO

#2 Model 920

#3 Temp. Range: Blank = 0/70°C, X = -40/85°C

#4 Frequency in MHz: 3 or 6 decimal places

Example:

CVPD-920X-100.000 = 3.3V, 45/55, -40/85°C, 100.000 MHz

Enable/Disable Function		
Pin 2	Output Pin	
Open "0" level Vcc-1.620V Max "1" level Vcc-1.025V Min	Active Active Disabled	
Disabled State: Pin 4 will assume a fixed level of logic "0" Pin 5 will assume a fixed level of logic "1"		

RECOMMENDED REFLOW SOLDERING PROFILE 900034 (See App Note listed on website)

NOT RECOMMENDED FOR NEW DESIGNS PLEASE USE CVPD-922 FAMILY

PIN	Function
1	Control Volt
2	E/D
3	GND
4	OUT
5	COUT
6	Vcc

Rev: L

Date: 14-Sep-2017

Page 1 of 1

Specifications subject to change without notice.